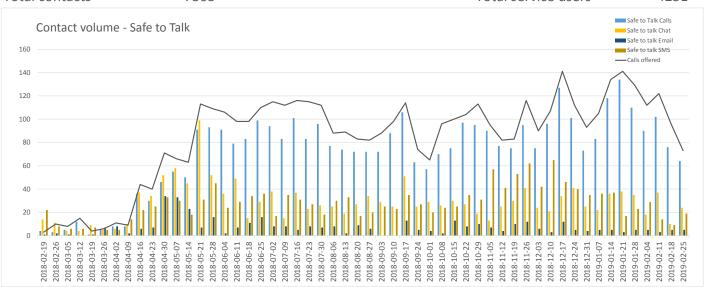
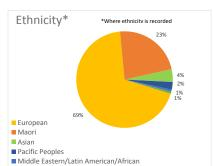
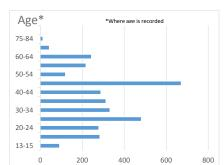
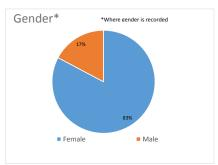


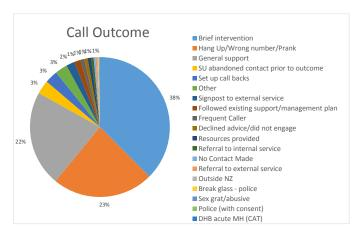
Total contacts 7305 Total service users 4251



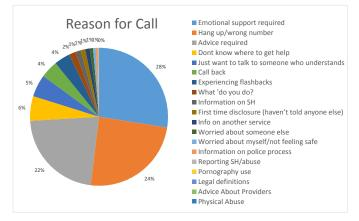








Caller types	
Person that experienced sexual harm	3439
Other	3089
Concerned about a person that has experienced sexual harm	378
Service provider	199
Concerned about a person's harmful sexual behaviour	137
Person that has completed sexual harm	32
Concerning sexual ideation/thoughts	24



Highest % of calls by DHB	
Canterbury District Health Board	21%
Nelson Marlborough District Health Board	18%
Counties Manukau District Health Board	9%
Capital and Coast District Health Board	9%
Auckland District Health Board	9%
Waikato District Health Board	8%
Southern District Health Board	6%