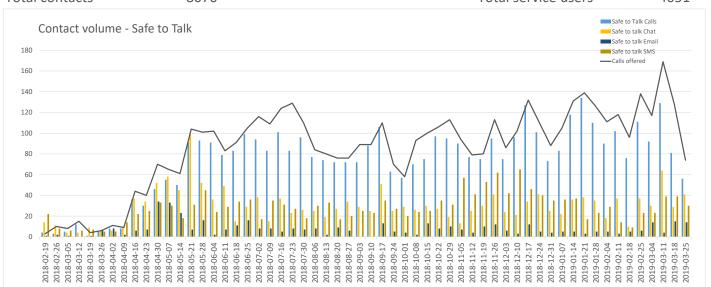
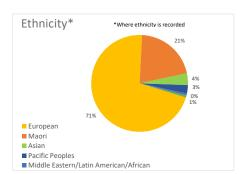
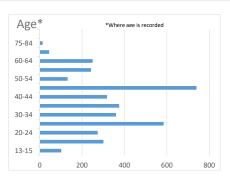
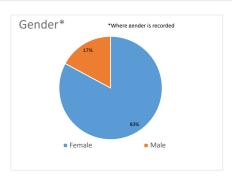


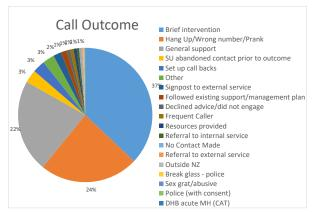
Total contacts 8070 Total service users 4651



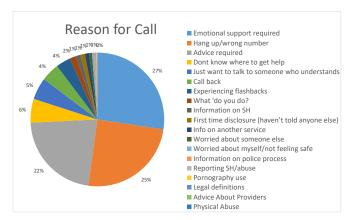








Caller types	
Person that experienced sexual harm	3722
Other	3471
Concerned about a person that has experienced sexual harm	432
Service provider	213
Concerned about a person's harmful sexual behaviour	156
Person that has completed sexual harm	36
Concerning sexual ideation/thoughts	31



Highest % of calls by DHB	
Canterbury District Health Board	21%
Nelson Marlborough District Health Board	18%
Counties Manukau District Health Board	9%
Capital and Coast District Health Board	9%
Auckland District Health Board	8%
Waikato District Health Board	7%
Southern District Health Board	5%